

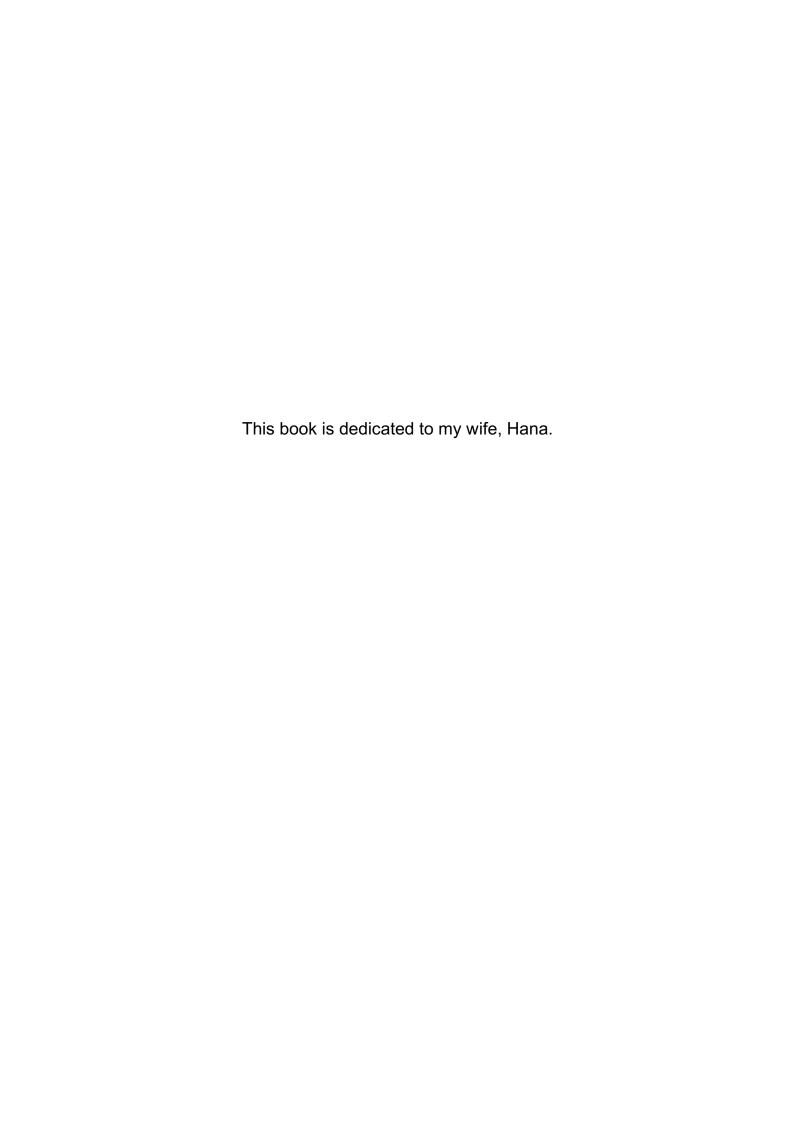
Published by AAP 2018

Copyright © 2018

AAP has asserted their rights under the Copyright, Designs and Patents Act 1988 to be identified as the author of this work

This book is sold subject to the condition that it shall not, by way of trade or otherwise, be lent, resold, hired out, or otherwise circulated without the publisher's prior consent in any form of binding or cover other than that in which it is published and without a similar condition, including this condition, being imposed on the subsequent purchaser

First published in Great Britain in 2018 by AAP Books






Table of Contents

PART I - GET MOTIVATED	1
PART II - SET TARGETS	_ 11
i) Start Date	_ 11
ii) Target Weight	_ 13
iii) End Date	15
PART III - CREATE TARGET PLAN	_ 17
PART IV - PREPARE EATING PLAN	_ 25
i) Identifying the calorific content of your favourite food and drink_	_ 25
ii) Determining what to eat and drink and when	_ 33
PART V - PREPARE YOUR MIND	_ 38
i) Feasibility	_ 38
ii) Has Anyone Done It?	_ 40
iii) Can You Do It?	_ 41
iv) Visualise	_ 44
PART VI - PREPARE FOR THE PEOPLE AROUND YOU	_ 48
i) Comforters	_ 49
ii) Sabotagers	_ 51
iii) Feeders	_ 52
iv) The Jealous	_ 53
About the Author	55
ALSO BY AJAY AHUJA	56



PART I - GET MOTIVATED


By answering the questions below you will get to understand what will motivate you to lose weight.





											why?
		d ne(gati	vely a	bout yo	ur we	eigl	nt a	nd if s	so wh	io and
		Has anyone commented what did they say?									Has anyone commented negatively about your weight and if so whwhat did they say?

4.	Have you ever been weighed at the doctors or hospital and were ther any comments made by a nurse or medical professional? Is so what were their comments?
5.	How do you feel about your weight?



6.	What pleasures	do you th	nink you w	ill get	if you g	ot to y	our ide	al wei	ight?
7.	What potential weight?	hurt and	pain will	you	avoid if	you	get to	your	idea

8. What word, words and phrases do you associate with being overweight?

WORD	
WORDS	
PHRASES	

9. What word, words and phrases do you associate with being slim?

WORD	
WORDS	
PHRASES	




10. Taking into consideration the answers to the questions above what word, words and phrases will motivate you to lose weight?

WORD	
WORDS	
PHRASES	

PART II - SET TARGETS

By answering the questions below will help you set a start date, target weight and end date.

i) Start Date



1.	Do you have any special days coming up within the next 4 weeks? If so what dates are these?
2.	Are there any days you are away from home within the next 4 weeks? If so what dates are these?
3.	What days are the most relaxing? Weekdays or Weekends?
4.	What days are the most stressful? Weekdays or Weekends?
	<u> </u>

5.	Taking into consideration the answers to the questions above what start date seems the most sensible?
ii) T	arget Weight
1.	What weight were you most happy with since being an adult?
2.	What waist size would you like to be?
3.	What dress size do you want to be?
4.	Who looks like the size you want to be?

5.	What is your Body Mass Index BMI?
6.	What weight would you need to be to have a healthy BMI?
7.	What measurement do you prefer - kgs or lbs?
8.	Taking into consideration the answers to the questions above what target weight seems the most sensible?

iii) End Date

1.	What is 1% of your total weight?
2.	What is 0.5% of your total weight?
3.	Assuming you know your target weight how much weight do you need to lose?
4.	How much weight do you want to lose every week?

5.	How many weeks would it take you to lose the weight calculated in question 3 and the rate loss answered in question 4?
6.	What date do you get to when you add the number of weeks from your
О.	chosen start date?



PART III - CREATE TARGET PLAN

Here are 10 blank target plans for you to fill out now and in the future if you have to readjust. To get your target calorie intake visit: https://www.niddk.nih.gov/bwp and enter your data.



Daily Calorie	Intake:				
Date	Target (Kg)	Weight	Actual Weight (Kg)	Total (Kg)	loss
					_
					-

Daily Calorie Int	take:				
	Target	Weight		Total	loss
Date	(Kg)		Actual Weight (Kg)	(Kg)	
	(0)		3 (3/	\ \ \ \ \ \ \ \ \ \ \ \ \ \ \ \ \ \ \	

Daily Calorie	Intake:				
Date	Target (Kg)	Weight	Actual Weight (Kg)	Total (Kg)	loss
	(1.49)		riotaar rroigiit (i tg)	(1.19)	

Daily Calorie Ir	ntake:				
Date	Target (Kg)	Weight	Actual Weight (Kg)	Total (Kg)	loss
			3 (3)	, J,	

Daily Calorie I	ntake:				
Date	Target (Kg)	Weight	Actual Weight (Kg)	Total (Kg)	loss
	<u> </u>				

Daily Calorie Intak	e:				
	Target	Weight		Total lo	ss
Date	(Kg)		Actual Weight (Kg)	(Kg)	
	(-9)		1 1 1 1 1 1 1 1 1 1 1 1 1 1 1 1 1 1 1 1	(-9)	




PART IV - PREPARE EATING PLAN

This section will help you plan what to eat and when.

i) Identifying the calorific content of your favourite food and drink

You will find google.com will help you get the answers to these questions below.



1. What drinks do you like to drink that are around 5 calories, 50 calories and 150 calories?

5 CALORIES	
50 CALORIES	
150 CALORIES	

2. What snacks do you like to eat that are around 100 calories, 200 calories and 300 calories?

100 CALORIES	
200 CALORIES	
300 CALORIES	

3. What meals do you like to eat and drink that are around 200 calories, 400 calories and 600 calories?

200 CALORIES	
400 CALORIES	
600 CALORIES	

4.	How many calories are in your favourite junk food and drink?

5.	How m	any ca	alories ar	e in y	our fav	ourite re	staura	nt food	and dr	ink?
6.			alcohol	how	many	calories	are	in your	usual	alcoholi
6.	If you drinks?		alcohol	how	many	calories	are	in your	usual	alcoholi
6.			alcohol	how	many	calories	are i	in your	usual	alcoholi
6.			alcohol	how	many	calories	are	in your	usual	alcoholi
6.			alcohol	how	many	calories	are	in your	usual	alcoholi
6.			alcohol	how	many	calories	are	in your	usual	alcoholi
6.			alcohol	how	many	calories	are	in your	usual	alcoholi
6.			alcohol	how	many	calories	are	in your	usual	alcoholi





ii) Determining what to eat and drink and when

Based on your answers above and your target daily calorie intake plonk the food and drink identified above in this two week eating plan below. Make sure the total calories are equal to or less than your target daily calorie intake.



	BREAKF AST	MORNIN G SNACK	LUNCH	AFTERN OON SNACK	DINNER	EVENING SNACK
MON						
TUES						
WEDS						
THURS						
FRI						
SAT						

	BREAKF AST	MORNIN G SNACK	LUNCH	AFTERN OON SNACK	DINNER	EVENING SNACK
MON						
TUES						
WEDS						
THURS						
FRI						
SAT						
SUN						

	BREAKF AST	MORNIN G SNACK	LUNCH	AFTERN OON SNACK	DINNER	EVENING SNACK
MON						
TUES						
WEDS						
THURS						
FRI						
SAT						
SUN						

WWW_EATANYTHING_NET



PART V - PREPARE YOUR MIND

These exercises should create solid belief that this system will work.

i١	Feas	ih	H	itv
•	ı cas		ш	ıty

believe in v	vhat they say	y? 		

2. From the list above track down their websites using google and search their sites with search terms as "lose weight" or "calorie count" or "cu calories" and establish whether these organisations support the notion that restricting your calorie intake results in losing weight. 3. Do a google search of "lose weight by cutting calories" and visi resulting sites that appear to be trustworthy. Do they support the notion that restricting your calorie intake results in losing weight?

ii) Has Anyone Done It?

1.	Do you know anyone who has lost weight and kept it off? List the names below. Contact them and ask them how they did it an specifically ask if they restricted their daily calorie intake.
2.	From the sites identified in the Feasibility section see if there are an personal stories detailing how they lost weight and read them. Do the seem believable?



iii) Can You Do It?

1.	If you managed to find some people you know who lost weight a restricted calories ask yourself if they had any special attributes advantages that you do not have? If so please list them.	
2.	If they did have some special attributes can you learn them with a bit effort? If yes state how you will do it.	of

If they did have some advantages can you overcome these? If yes sta how you will do it.
From the real life stories you have read from the trusted websit identified above do they have any special attributes or advantages you do not have? If so please list them.

5.	If they did have some special attributes can you learn them with a bit of effort? If yes state how you will do it.
6.	If they did have some advantages can you overcome these? If yes state how you will do it.



iv) Visualise

When you have 5 minutes to yourself picture in your mind your slim self exactly how you would look. After you have done this exercise record the answers below. Specifically think about:

1.	What does your face look like?
2.	What do your cheeks look like?
3.	What does the area under your chin look like?

4.	What does your neck definition look like?
5.	What do your shoulders look like?
6.	What does your chest area look like?
7.	What do your upper arms look like?


8.	What do your lower arms look like?
9.	What do your hands look like?
10	. What does your abdomen region look like?
11	. What does your bum look like?

What do your thighs look like?
What do your lower legs look like?
What do your ankles look like?
What do your feet look like?



PART VI - PREPARE FOR THE PEOPLE AROUND YOU

Prepare for these 4 types of people that may or may not be around you.



i) Comforters

1.	Identify friends, family or work colleagues who are happily overweigh and you eat and drink with them:	ıt
2.	Consider the people named above and put a tick next to those who you think will be comfortable with your pursuit of losing weight and a cross next to those who you think will be uncomfortable with your pursuit of losing weight.	
3.	Write down alternative activities you could do together other than eating and drinking for the people you put a cross next to.	g

See the people who you have ticked and the people you think you can do alternative activities with. Avoid the people you have put a cross next to and you can't think of doing any alternative activity.



ii) Sabotagers

see you	ı fail in your _l	pursuit of lo	sing weight	:	

to



2. Consider the people named above and put a tick next to those who you think will not affect you or you would enjoy seeing them failing at sabotaging you and put a cross next to those who could affect you.

See the people you put a tick next to. Avoid the people you have put a cross next to.

iii) Feeders

1.	Identify friends and family who love to feed you:

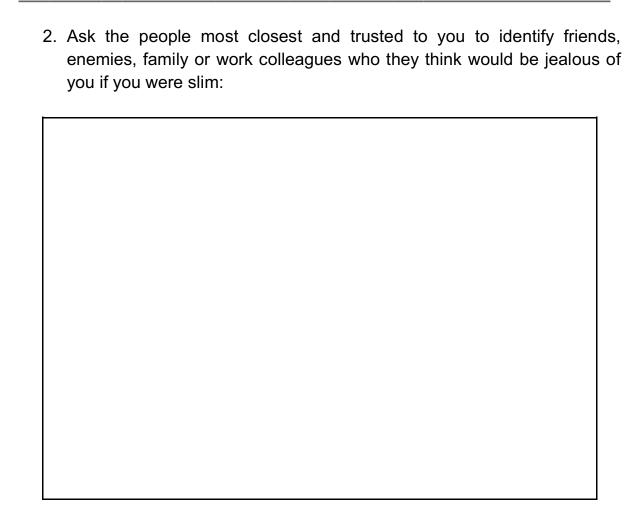


2. Consider the people named above and put a tick next to those who you think will be considerate of your pursuit of losing weight and a cross next to the people that won't be.

For the people you put a cross next to when you see them adjust your eating plan for that day to accommodate the higher calorie meal or meals they serve you or make sure you leave some food on the plate.

iv) The Jealous

1.	Identify friends, enemies, family or work colleagues who you think would be jealous of you if you were slim:



Avoid all the people on this list if possible or keep time spent with them to a minimum.



About the Author

Ajay Ahuja is the author of nineteen other works of non-fiction and fiction, most recently TeleVision, published by AAP Books in 2016. He lives in Cambridgeshire.



ALSO BY AJAY AHUJA

7 Steps To Leaving The Rat Race The Buy To Let Bible You, Property and Your Pension Buy To Let Property Hotspots Buy To Let Hotspots in London Property Hotspots in Spain The Seven Pillars Of Buy To Let Wisdom How To Make Money From Property The Property Clock Investing In Student Buy To Let How To Make A Fortune On The Internet Property Hotspots Around The World How To Get On The Property Ladder **Beyond Vengeance** Charlie Own Goal Hey Dickhead Read This How To Give Up Drinking Fast And Stay Sober **TeleVision**

ALL RIGHTS RESERVED. No part of this publication may be reproduced or transmitted in any form whatsoever, electronic, or mechanical, including photocopying, recording, or by any informational storage or retrieval system without express written, dated and signed permission from the author.

DISCLAIMER AND/OR LEGAL NOTICES:

Every effort has been made to accurately represent this book and it's potential. Results vary with every individual, and your results may or may not be different from those depicted. No promises, guarantees or warranties, whether stated or implied, have been made that you will produce any specific result from this book. Your efforts are individual and unique, and may vary from those shown. Your success depends on your efforts, background and motivation.

The material in this publication is provided for educational and informational purposes only and is not intended as medical advice. The information contained in this book should not be used to diagnose or treat any illness, metabolic disorder, disease or health problem. Always consult your physician or health care provider before beginning any nutrition or exercise program. Use of the programs, advice, and information contained in this book is at the sole choice and risk of the reader.